

Code Enforcement Case Totals



Code Enforcement Case Totals					
Carrie	ed Over	New Cases	Closed Cases	Remaining Cases	
1	02	174	185	91	

Carried Over Cases - cases carried over from previous quarters.

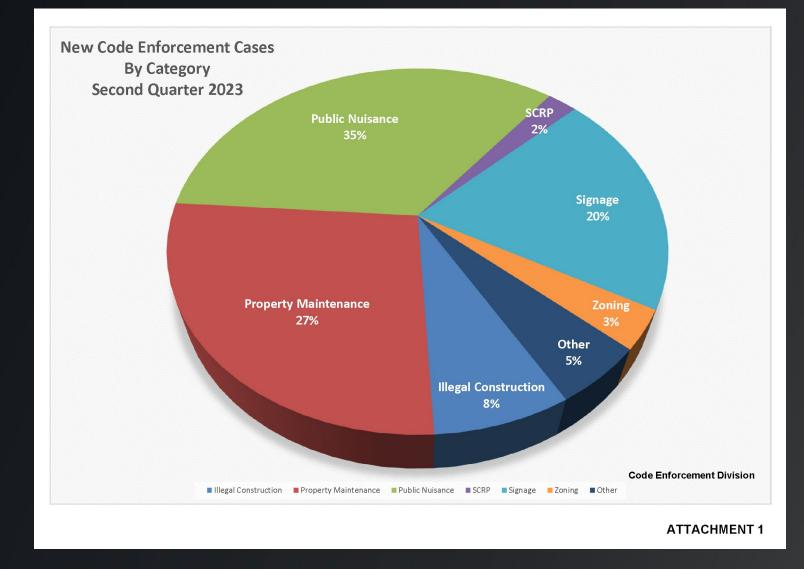
New Cases - cases opened during the reporting period.

Closed Cases - cases closed during the reporting period.

Remaining Cases - cases carried over into the next quarter.

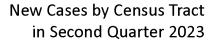
Cases by Category Pie Chart





Cases by Census Tract Map

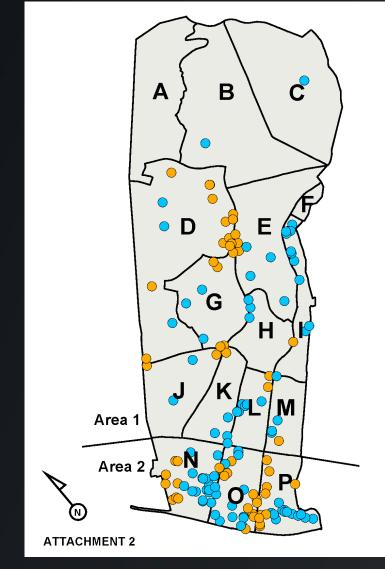




Distribution of Residential and Non-Residential Cases

	Total		Non-
Letters	Cases	Residential	Residential
Α	0	0	0
В	2	2	0
С	1	1	0
D	20	3	17
E	7	4	3
F	0	0	0
G	10	4	6
Н	5	4	1
I	14	14	0
J	6	2	4
K	4	3	1
L	11	8	3
М	5	4	1
Area 1 Sub-Total	85	49	36
N	31	22	9
0	32	14	18
Р	26	15	11
Area 2 Sub-Total	89	51	38
TOTAL	174	100	74

Economic Development / Community Preservation Department Code Enforcement Division



Notable Happenings This Quarter



- Dispensary-free for the first time since 2018
- CE Officers encountered 6 incidences of unpermitted sidewalk vending
- Residential Property Compliance Officer Karuga

Steel Door & Window Guards for Illegal Marijuana Dispensaries



Green Heaven Dispensary





Before

After

Notable Happenings This Quarter



- Dispensary-free for the first time since 2018
- CE Officers encountered 6 incidences of unpermitted sidewalk vending
- Residential Property Compliance Officer Karuga

Unpermitted Sidewalk Vending







Before After

Notable Happenings This Quarter



- Dispensary-free for the first time since 2018
- CE Officers encountered 6 incidences of unpermitted sidewalk vending
- Residential Property Compliance Officer Karuga

Residential Compliance Case







Before After

10

Thank You



Questions?